


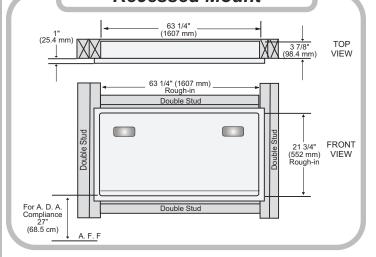
# Foundations Submittal Sheet



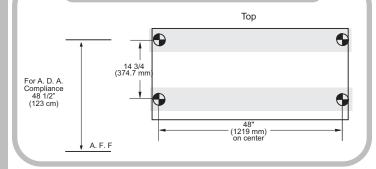
### Model 100-SSE-R, 100-SSE-SM Special Needs Stainless Steel **Diaper Changing Station**

- Full body 16 gauge, 304 brushed stainless steel.
- Polystyrene replaceable tray liner.
- Rated to support a static load of 400 pounds (181 kg).
- Adult or physically challenged changing station ideal for schools, nursing homes and hospitals.
- Safety belt with cam-buckle is adjustable with one hand.
- Full stainless steel frame and hinges provide maximum durability.
- Easy to read ANSI compliant labels (ANSI Z535.3 and ANSI Z535.4), utilizing universal safety symbols.
- Pneumatic gas shock mechanisms to ensure smooth, safe open and close motions.
- Includes universal changing station door sign.
- Universal changing station plaque on front of unit.
- Surface mount requires additional flange. Specify model 100-SSE-SM.
- Extended length of 62 inches (1575 mm).
- Limited Warranty: This product is warranted against manufacturing defects for a period of 5 years.

#### Recommended Blocking **Recessed Mount**



#### Recommended Blocking Surface Mount



## **Short Specifications**

Full 304 brushed stainless steel exterior with vacuum formed polystyrene changing surface.

- 1. A.D.A Compliant attached buckle.
- 2. Acceptable product: Foundations Worldwide, Inc.; Model 100-SSE-R (Horizontal Recessed Mount) & 100-SSE-SM (Horizontal Surface Mount).
- - a. Entire body 16 gauge, 304 brushed stainless steel, seamless welds.
  - b. Provide Foundations Worldwide, Inc. SS-Flange in order to surface mount unit.
  - c. Provide Foundations Worldwide, Inc. 200-SSLD; stainless steel liner dispenser.
- 4. Equipped with pneumatic cylinders.
- 5. Smooth nylon safety belt is easily cleaned.
- 6. 400 lb. (181 kg) load rating exceeds ASTM F2285 requirements for weight bearing changing stations.
- 7. A.D.A. Compliance:



- 4.4.1 Maximum Protruding Objects
- Forward Reach
- 4.2.5 4.2.6 Parallel Approach
- 4.27.4 Operation

Compliant when properly installed.

- 8. ANSI compliant safety labels.
- 9. CPSIA compliant to applicable sections.

#### Installation Information

- 3.88 inches (98 mm) recessed into wall, 1 inch (25 mm) protrusion from wall. Unit projects 4 inches (100 mm)
- when surface mounted.
  Rough-in opening 63.25 inches (1607 mm) wide x 21.75 (552 mm) high. Shim as required for tight fit on all 4
- sides. For recess mount, use side mounting holes. Open unit project from wall 17.875 inches (454 mm) when recessed and 21.375 inches (543 mm) when surface mounted.
- 3.5 inches (89 mm), 18 gauge metal studs minimum. Line studs with trimmed 2 x 4's.